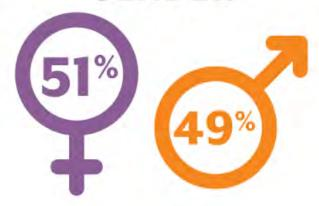


GENDER



SITE TRAFFIC

MONTHLY PAGE VIEWS **56%**

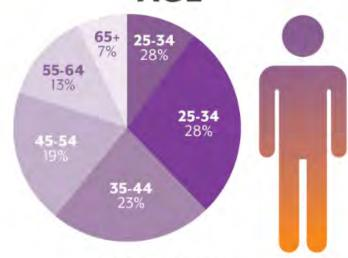


36%





AGE



LOCALE



OF CUSTOMERS IN **DRIVE MARKET** (WITHIN 400 MILES)

OF CUSTOMERS IN **FLY MARKET**



SOCIAL REACH











TOP INTERNATIONAL MARKETS

I. CANADA

2. UNITED KINGDOM

3. MEXICO

4. AUSTRALIA

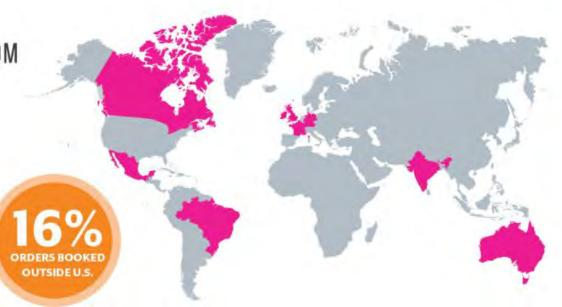
5. GERMANY

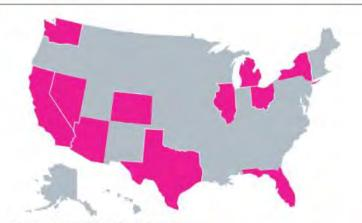
6. BRAZIL

7. INDIA

8. FRANCE

9. IRELAND





TOP 10 STATES

I. CALIFORNIA

2. NEVADA

3. TEXAS

4. ILLINOIS

5. NEW YORK

6. FLORIDA

7. ARIZONA

8. WASHINGTON

9. COLORADO

10. MICHIGAN



RESTAURANT MAIN PAGE

ANNUAL PAGE VIEWS

DESKTOP & MOBILE 180,000

THE FOLLOWING PLACEMENTS HAVE A DESKTOP & MOBILE EQUIVALENT

- HERO
- TOP LAS VEGAS RESTAURANTS
- FEATURED LAS VEGAS RESTAURANTS





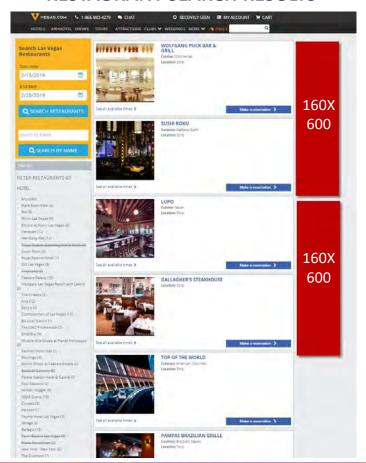




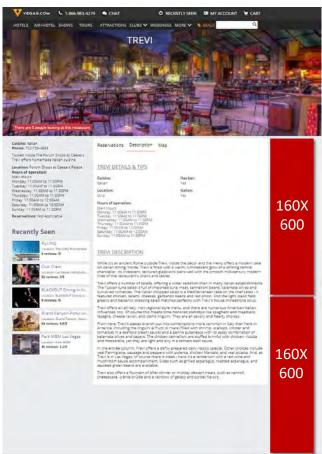
RUN OF SECTION

Run of section placements will appear anywhere in the restaurant vertical where there is an available ad unit; includes search results pages and restaurant detail pages.

RESTAURANT SEARCH RESULTS



RESTAURANT DETAIL PAGES





PAGE	PLACEMENT	SHARE OF VOICE	MONTHLY RATE
7	DESKTOP 728 X 90	50%	\$500
7	DESKTOP 300X250 (POSITION #1)	50%	\$450
7	DESKTOP 300X250 (POSITION #2)	50%	\$400
7	DESKTOP 160 X 600 (POSITION #1)	50%	\$450
7	DESKTOP 160 X 600 (POSITION #2)	50%	\$400
7	HERO (POSITION #1-#3) INCLUDES MOBILE EQUIVALENT-SOLD OUT		\$1,200
7	HERO (POSITION #4-#5) INCLUDES MOBILE EQUIVALENT SOLD OUT		\$850
7	TOP LAS VEGAS RESTAURANTS INCLUDES MOBILE EQUIVALENT	100%	\$750
7	FEATURED LAS VEGAS RESTAURANTS INCLUDES MOBILE EQUIVALENT	T 100%	
8	RESTAURANT RUN OF SECTION 160X600 , 728X90 , 300X250	\$16 CPM	

SHARE OF VOICE: THE PERCENTAGE OF TRAFFIC YOUR AD WILL RECEIVE IN A DESIGNATED PLACEMENT. ONE AD IS SERVED PER PLACEMENT WITH EVERY PAGE VIEW.